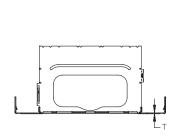


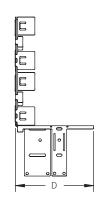
SNAP TO STUD ELECTRICAL BOX BRACKET

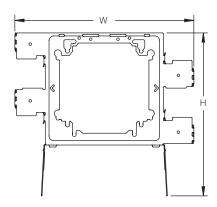


FEATURES

- · Snap to stud function makes installation fast and easy, saving time and increasing productivity
- Self-leveling feature ensures the electrical box is always square to the stud, for a consistent and professional installation
- Mounts to either side of the stud and can be mounted side by side on the same stud
- · Accommodates all stud depths, simplifying purchasing and pre-fab operations
- · Works with standard or adjustable single and double gang mud rings
- Rigid design delivers consistency and quality during the trim out phase, helping reduce call backs and costly repairs
- Unique fold-out tabs provide positive support on open face of deep studs, eliminating the need for "field-fabricated" solutions







Part Number	Stud Wall Depth	Box Size	Depth D	Height H	Width W	Thickness T
STS2346	2 1/2", 3 5/8", 4", 6"	4", 4 11/16"	3 5/8"	7.45"	8 1/4"	0.032"

UL, UR, cUL, cUR, cULus and cURus are registered certification marks of UL LLC.





Our powerful portfolio of brands:

CADDY ERICO HOFFMAN RAYCHEM SCHROFF TRACER

ntative. Improper installation, misuse, misapplication or other failure to completely follow nVent instructions and warnings may cause product malfunction, property damage, serious bodily injury and/or death

©2018 nVent. All nVent marks and logos are owned or licensed by nVent Services GmbH or its affiliates. All other trademarks are the property of their respective owners. nVent reserves the right to change specifications without notice.