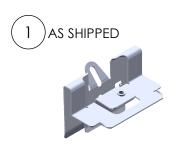
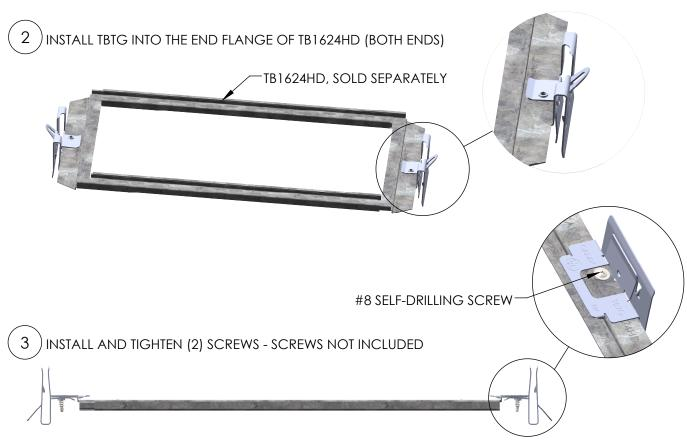
TBTG

T-GRID MOUNTING BRACKET FOR TB1624HD

PART NO.	DESCRIPTION	APPLICATION*	PAGE
TBTG	T-GRID MOUNTING BRACKET FOR TB1624HD	JUNCTION BOX	SEE PAGES 1 & 2
		FIRE ALARM	SEE PAGES 1 & 2

^{*} NOT TO BE USED FOR FIXTURE/LUMINAIRE OR FAN SUPPORT PER UL 514A.





WARNING:

- RNING:

 Nent products shall be installed and used only as indicated in nVent product instruction sheets and training materials. Instruction sheets are available at www.nVent.com and from your nVent customer service representative.

 NVent products must never be used for a purpose other than the purpose for which they were designed or in a manner that exceeds specified load ratings.

 All instructions must be completely followed to ensure proper and safe installation and performance.

 Improper installation, misuse, misapplication or other failure to completely follow nVent's instructions and warnings may cause product malfunction, properly damage, serious bodily injury and/or death, and void your warranty.

 Products that are manufactured using spring steel components shall be used only in a non-corrosive indoor environment.

 All pipe supports, hangers, intermediate components and structural attachments must ONLY be used as described herein and are NEVER to be used for any other purpose.

NOTE: All load ratings are for static conditions and do not account for dynamic loading such as wind, water or seismic loads, unless otherwise noted.

The customer is responsible for:

- a. Conformance to all governing codes.
 b. The integrity of structures to which the products are attached, including their capability of safely accepting the loads imposed, as evaluated by a qualified
- engineer. c. Using appropriate industry standard hardware as noted above.

CFS610_C

SAFETY INSTRUCTIONS:
All governing codes and regulations and those required by the job site must be observed.
Always use appropriate safety equipment such as eye protection, hard hat, and gloves as appropriate to the application.



owned by nVent or its global affiliates. All other trademarks are the property of their respective owners. nVent reserves the

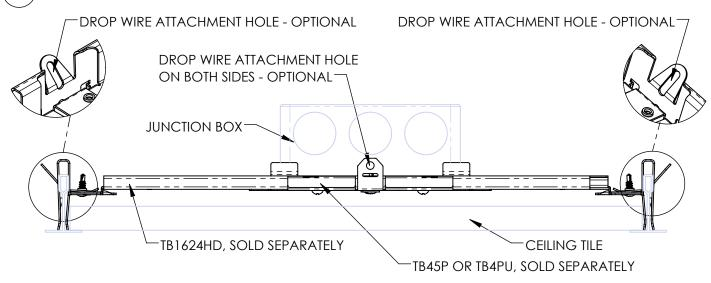
nVent, nVent CADDY, nVent ERICO Cadweld, nVent ERICO Critec, nVent ERICO, nVent ERIFLEX, and nVent LENTON are

For the Junction Box Installation on the Ceiling Tile

(1a) SEE STEPS 1 THRU 4 ON SHEET 2 OF CFS608 INSTRUCTION SHEET FOR TB45P & JUNCTION BOX ASSEMBLY

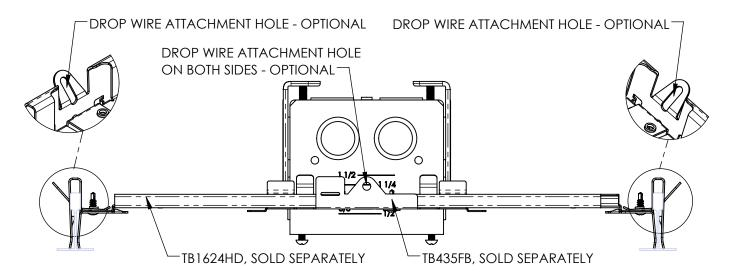
OR

 $ig(\,1\,b\,ig)$ see steps 1 thru 4 on sheet 3 of cfs624 instruction sheet for tb4pu & junction box assembly



For the Fire Alarm Installation on the Ceiling Tile

1 SEE STEP 4 ON SHEET 2 OF CFS617 INSTRUCTION SHEET FOR TB435FB







CFS610_C