Floor Mount Box Support Bracket FMBS1824

TEB23 FIG.1 Floor Mount Box Support Bracket with TEB23 at 18" position Break off snap-on conduit and cable support for MC/AC cable. 1/2" & 3/4" EMT Bracket locator tab

Features:

- Use CADDY® part number TEB floor mount box support bracket.
 Mount 4" and 4-11/16" boxes
 For 4" stud depth use CADDY part number TEB4. For 6" stud depth add CADDY part number TEB6XT.
 TEB bracket provides far side support from 2-1/2" through 6" stud depths.
- 5. Comes assembled at predetermined box centerline.
- 6. Mounts inside or under floor track.
- Bracket locator tab locates center of bracket after drywall has been installed.
- 8. Additional TEB brackets can be mounted from sides of support bracket.
- 9. CADDY part numbers MP1S & MP2S can be mounted from side of bracket on same centerline as TEB bracket for low voltage applications.
- 10. Can use CADDY part number TEBS1624 Strap as additional support to studs if needed.
- 11. Notch in base to clear conduits or other obstacles under floor track.
- 12. Height indicator stamps on side of bracket.

- WARNING:

 1. ERICO products shall be installed and used only as indicated in ERICO product instruction sheets and training materials. Instruction sheets are available at www.erico.com and from your ERICO customer service representative.

 2. ERICO products must never be used for a purpose other than the purpose for which they were designed or in a manner that exceeds specified load ratings.

 3. All instructions must be completely followed to ensure proper and safe installation and performance.

 4. Improper installation, misuse, misapplication or other failure to completely follow ERICO's instructions and warnings may cause product malfunction, property

- damage, serious bodily injury and death.

 Products that are manufactured using spring steel components shall be used only in a non-corrosive indoor environment.

 All pipe supports, hangers, intermediate components and structural attachments must ONLY be used as described herein and are NEVER to be used for any

NOTE: All load ratings are for static conditions and do not account for dynamic loading such as wind, water or seismic loads, unless otherwise noted.

The customer is responsible for:

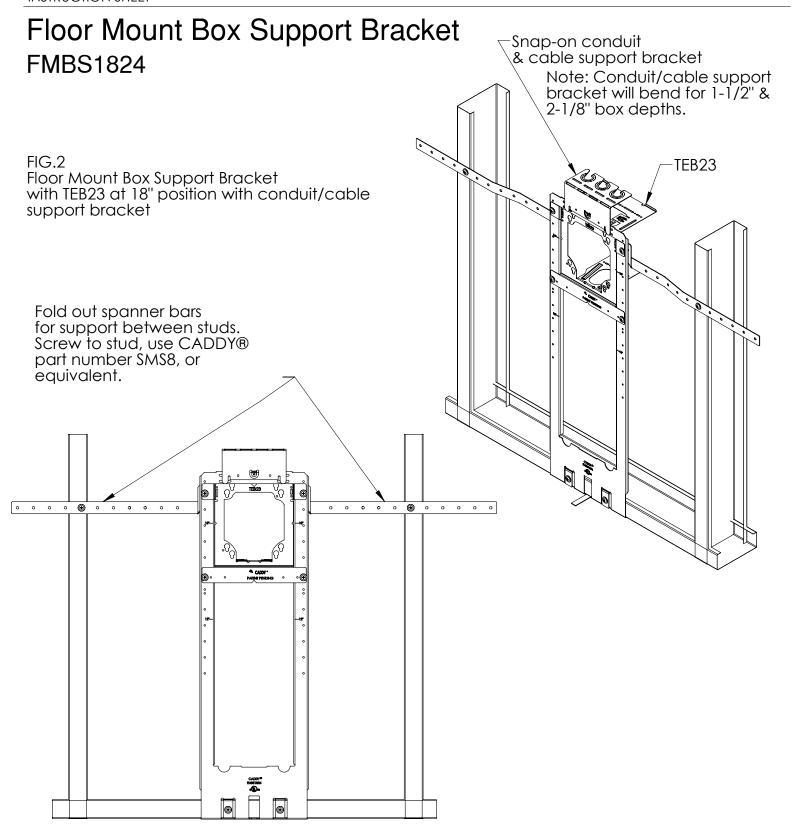
a. Conformance to all governing codes.
b. The integrity of structures to which the products are attached, including their capability of safely accepting the loads imposed, as evaluated by a qualified engineer.
c. Using appropriate industry standard hardware as noted above.

All governing codes and regulations and those required by the job site must be observed.

Always use appropriate safety equipment such as eye protection, hard hat, and gloves as appropriate to the application.

CADDY, CADWELD, CRITEC, ERICO, ERIFLEX, ERITECH, and LENTON are registered trademarks of ERICO International Corporation.

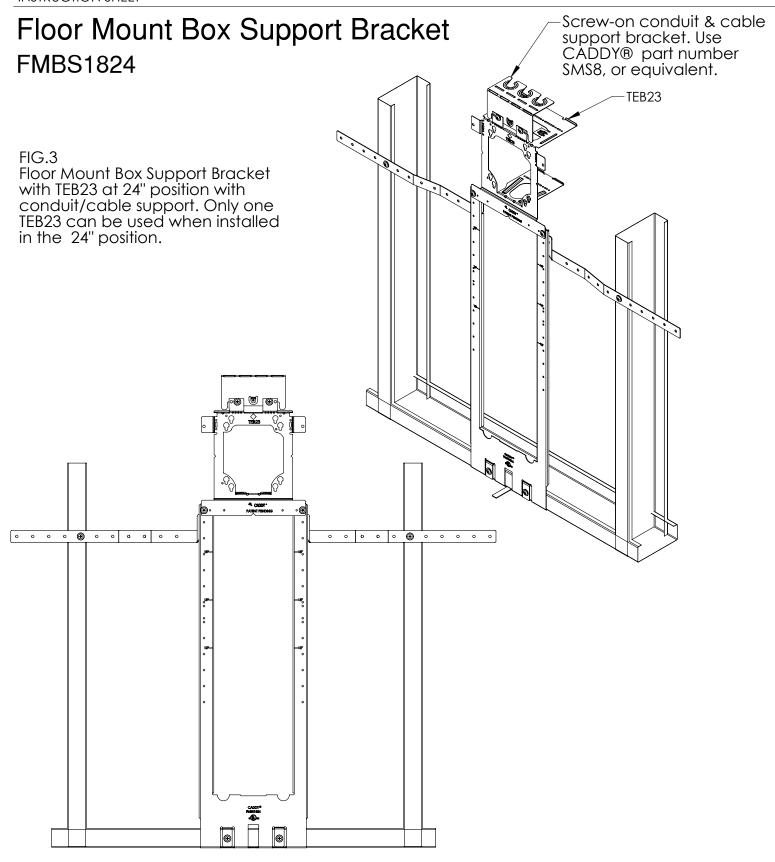






CADDY, CADWELD, CRITEC, ERICO, ERIFLEX, ERITECH, and LENTON are registered trademarks of ERICO International Corporation.







CADDY, CADWELD, CRITEC, ERICO, ERIFLEX, ERITECH, and LENTON are registered trademarks of ERICO International Corporation.



Floor Mount Box Support Bracket FMBS1824

FIG.4
Floor Mount Box Support Bracket with (2) TEB23 & (1) MP1S or MP2S at 18" position

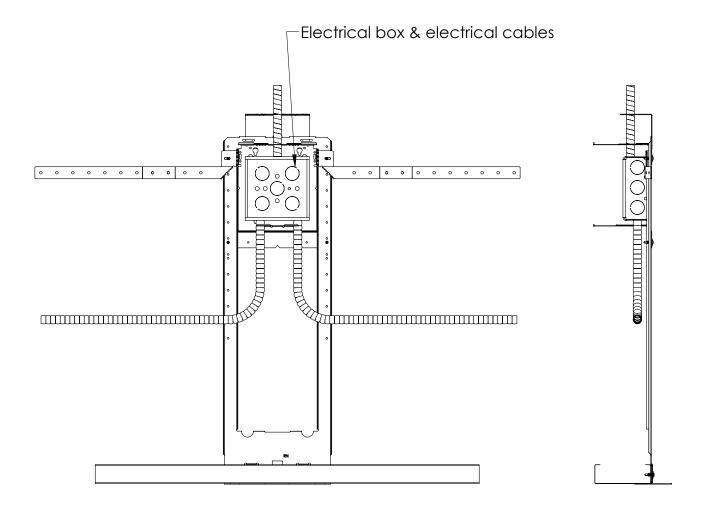
TEB23-MP1S or MP2S Optional mounting method. Use CADDY® part number SMS8, or equivalent. Screw TEB23 tabs to stud. Nail or screw to floor or edge of track, use CADDY® part number SMS8, or equivalent. DETAIL A SCALE 1:2



ERICO®

Floor Mount Box Support Bracket FMBS1824

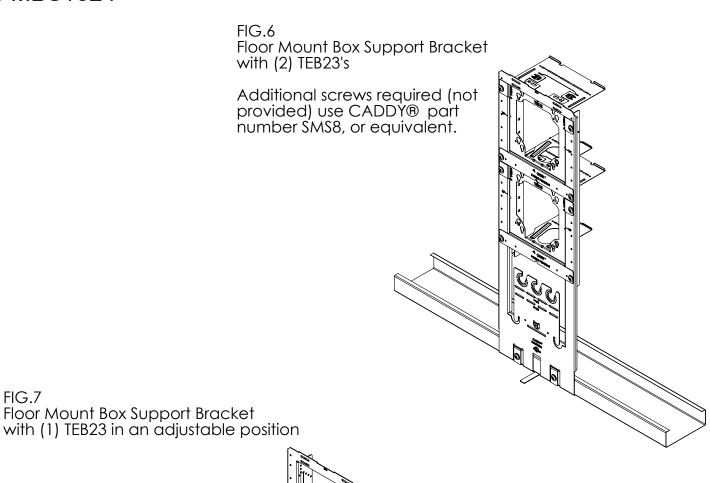
FIG.5 Floor Mount Box Support Bracket with TEB23 at 18" position with conduit/cable support bracket







Floor Mount Box Support Bracket FMBS1824



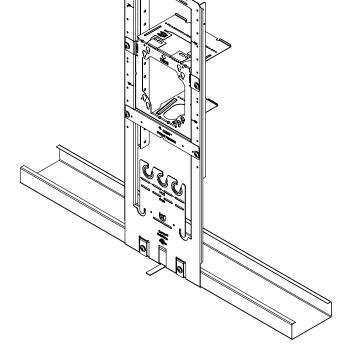




FIG.7

CADDY, CADWELD, CRITEC, ERICO, ERIFLEX, ERITECH, and LENTON are registered trademarks of ERICO International Corporation.



CFS443_B