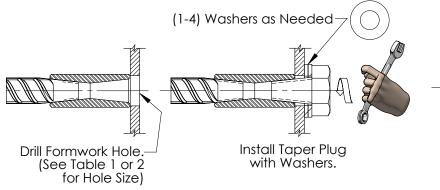
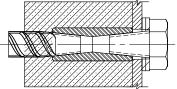
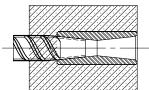
LENTON® Taper Form Bolt ELFB

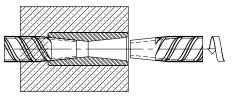




Pour Concrete.



Remove Bolt and Formwork.



Install 2nd Reinforcing Steel Bar Per LENTON Standard Coupler Instruction Sheet (PDF057).

Table 1 Formwork Thickness 0.12[3mm]

Part Number	Rebar Size Designation			Recommended
Part Number	In-Lb	Metric	Canada	Form Hole Size
ELFB10X003	#3	10	-	0.55 [14.0]
ELFB12X003	#4	12	10M	0.63 [16.0]
ELFB14X003	-	14	-	0.71 [18.0]
ELFB16X003	#5	16	15M	0.87 [22.0]
ELFB18X003	-	18	-	0.87 [22.0]
ELFB20X003	#6	20	20M	1.02 [26.0]
ELFB22X003	#7	22	-	1.02 [26.0]
ELFB25X003	#8	25	25M	1.26 [32.0]
ELFB28X003	#9	28	30M	1.26 [32.0]
ELFB30X003	-	30	-	1.26 [32.0]
ELFB32X003	#10	32	-	1.50 [38.0]
ELFB34X003	-	34	-	1.50 [38.0]
ELFB36X003	#11	36	35M	1.50 [38.0]

Table 2 Formwork Thickness 0.39[10mm]

Part Number	Rebar Size Designation			Recommended
Fartivumber	In-Lb	Metric	Canada	Form Hole Size
ELFB12X010	#4	12	10M	0.63 [16.0]
ELFB16X010	#5	16	15M	0.87 [22.0]
ELFB20X010	#6	20	20M	1.02 [26.0]

Notes:

For positional purposes only. Not intended for load bearing applications. All dimensions in inches [mm] unless otherwise noted.

WARNING:

1. ERICO products shall be installed and used only as indicated in ERICO product instruction sheets and training materials. Instruction sheets are available at <u>www.erico.com</u> and from your ERICO customer service representative. 2. ERICO products must never be used for a purpose other than the purpose for which they were designed or in a manner that exceeds specified load ratings.

All instructions must be <u>completely</u> followed to ensure proper and safe installation and performance.

4. Improper installation, misuse, misapplication or other failure to completely follow ERICO's instructions and warnings may cause product malfunction, property damage, serious bodily injury and death.

The customer is responsible for:

a. Conformance to all governing codes.

b. The integrity of structures to which the products are attached, including their capability of safely accepting the loads imposed, as evaluated by a qualified engineer.

c. Using appropriate industry standard hardware as noted above

SAFETY INSTRUCTIONS:

All governing codes and regulations and those required by the job site must be observed.

Always use appropriate safety equipment such as eye protection, hard hat, and gloves as appropriate to the application.

CADDY, CADWELD, CRITEC, ERICO, ERIFLEX, ERITECH, and LENTON are registered trademarks of ERICO International Corporation.



IP8309_B

1 of 2



INSTRUCTION SHEET

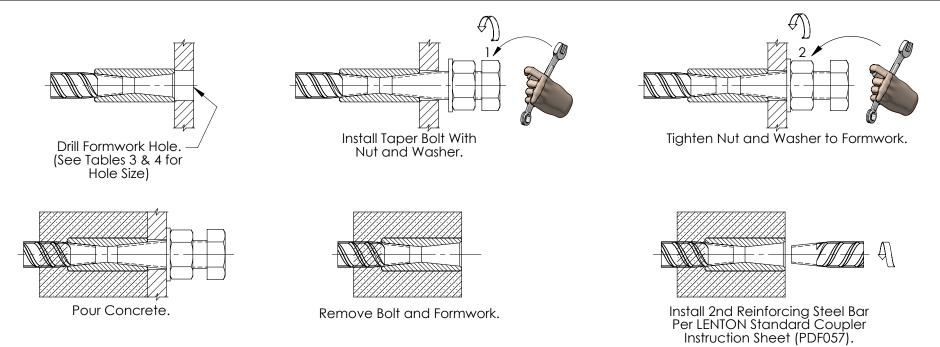


Table 3 Formwork Thickness 0.75[20mm] Max

Part Number	Rebar Si	ze Desig	Recommended	
Fait Nulliber	In-Lb	Metric	Canada	Form Hole Size
ELFB10X020	#3	10	-	0.55 [14.0]
ELFB12X020	#4	12	10M	0.63 [16.0]
ELFB14X020	-	14	-	0.71 [18.0]
ELFB16X020	#5	16	15M	0.87 [22.0]
ELFB18X020	-	18	-	0.87 [22.0]
ELFB20X020	#6	20	20M	1.02 [26.0]
ELFB22X020	#7	22	-	1.02 [26.0]
ELFB25X020	#8	25	25M	1.26 [32.0]
ELFB28X020	#9	28	30M	1.26 [32.0]
ELFB30X020	-	30	-	1.26 [32.0]
ELFB32X020	#10	32	-	1.50 [38.0]
ELFB34X020	-	34	-	1.50 [38.0]
ELFB36X020	#11	36	35M	1.50 [38.0]

All dimensions in inches [mm] unless otherwise noted.

Table 4Formwork Thickness 1.25[40mm]Max

Part Number	Rebar Si	ze Desig	Recommended	
Part Number	In-Lb	Metric	Canada	Form Hole Size
ELFB10X040	#3	10	-	0.55 [14.0]
ELFB12X040	#4	12	10M	0.63 [16.0]
ELFB14X040	-	14	-	0.71 [18.0]
ELFB16X040	#5	16	15M	0.87 [22.0]
ELFB18X040	-	18	-	0.87 [22.0]
ELFB20X040	#6	20	20M	1.02 [26.0]
ELFB22X040	#7	22	-	1.02 [26.0]
ELFB25X040	#8	25	25M	1.26 [32.0]
ELFB28X040	#9	28	30M	1.26 [32.0]
ELFB30X040	-	30	-	1.26 [32.0]
ELFB32X040	#10	32	-	1.50 [38.0]
ELFB34X040	-	34	-	1.50 [38.0]
ELFB36X040	#11	36	35M	1.50 [38.0]

All dimensions in inches [mm] unless otherwise noted.

CADDY, CADWELD, CRITEC, ERICO, ERIFLEX, ERITECH, and LENTON are registered trademarks of ERICO International Corporation.



IP8309_B

2 of 2

