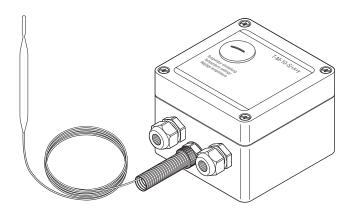
T-M-10-S/+x+y



CONNECT AND PROTECT

Surface sensing thermostat

PRODUCT OVERVIEW



A surface sensing thermostat providing temperature control in safe areas.

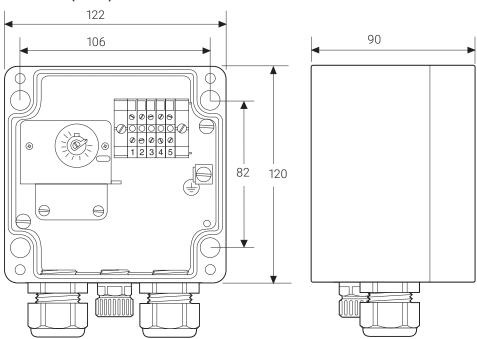
Temperature set point adjustment can be completed, without opening the enclosure, via a removable plug in the lid. The 2 meter long stainless steel capillary is protected at the enclosure by a flexible conduit.

Direct connection of the heating cable is possible.

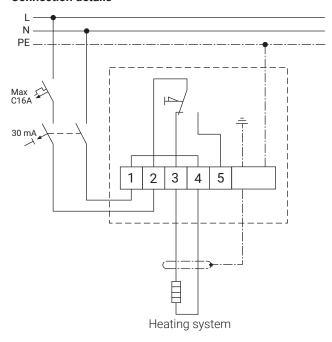
The thermostat is available in 3 temperature ranges: $0-50^{\circ}\text{C}$; $0-200^{\circ}\text{C}$; $50-300^{\circ}\text{C}$.

PRODUCT SPECIFICATIONS

Dimensions (in mm)



Connection details



Technical details

	T-M-10-S/+0+50C	T-M-10-S/0+200C	T-M-10-S/+50+300C
Max rated voltage (nom)	230 Vac	230 Vac	230 Vac
Temperature setting	0°C to +50°C	0°C to +200°C	+50°C to +300°C
Switching type	Single pole change over (SPDT) 100,000 cycles at 16 A	Single pole change over (SPDT) 100,000 cycles at 16 A	Single pole change over (SPDT) 100,000 cycles at 16 A
Switching capacity	Max 16 A	Max 16 A	Max 16 A
Hysteresis/Differential	2.5% of temperature range	2.5% of temperature range	2.5% of temperature range
Accuracy	±1.5% of setpoint for temperature setting in upper third of range (measured at 22°C)		
Setting	Internal dial, through lid	Internal dial, through lid	Internal dial, through lid
Terminal size	4 mm ²	4 mm ²	4 mm ²
Ambient operating temp. range	-20°C to +80°C	-20°C to +80°C	-20°C to +80°C

Output parameters

Control relay	Change-over switch	Change-over switch	Change-over switch

Enclosure

Protection	IP65	IP65	IP65	
Dimension	122 x 120 x 90 mm	122 x 120 x 90 mm	122 x 120 x 90 mm	
Materials body and lid	Grey, polyester enclosure	Grey, polyester enclosure		
Lid fixing	4 captive screws, stainless steel			
Entries	2 entries: 1 x M25 reducer M25 (M)/M20 (F) incl. M20 gland (Ø 8-13 mm) 1 x M20 gland (Ø 8-13 mm)			

Temperature sensor

Туре		Fluid filled capillary, 2 m long		
Dimensions	Ø	8 mm	8 mm	8 mm
	Length sensing element	166 mm	78 mm	56 mm
Material V4A Stainless Steel				
Exposure temperature -40°C to +60°C		-40°C to +60°C	-20°C to +230°C	-20°C to +345°C
Minimum bend	ing radius	10 mm for capillary, the sensor cannot be bent		

Mounting method

Support bracket	SB-110 or SB-111 or	SB-110 or SB-111 or	SB-110 or SB-111 or surface
	surface mount	surface mount	mount

RAYCHEM-DS-EU1433-TM10SXY-EN-2401 nVent.com/RAYCHEM | 2

APPROVALS

For use in ordinary area.

Product certification



More details about product certification, approvals and conditions of safe use are available in the installation manual at www.nVent.com/RAYCHEM.

ORDERING INFORMATION

Ordering references	Part Number (PN)	Weight
T-M-10-S/0+50C	105336-000	1 kg
T-M-10-S/0+200C	337388-000	1 kg
T-M-10-S/+50+300C	607672-000	1 kg

Meaning of reference: T-M-10-S/+x+y

T = thermostat

M = mechanical thermostat

10 = control thermostat

S = surface sensing

x = min temperature of control range

y = max temperature of control range

North America

Tel +1.800.545.6258 Fax +1.800.527.5703 thermal.info@nVent.com

Europe, Middle East, Africa

Tel +32.16.213.502 Fax +32.16.213.604 thermal.info@nVent.com

Asia Pacific

Tel +86.21.2412.1688 Fax +86.21.5426.3167 cn.thermal.info@nVent.com

Latin America

Tel +1.713.868.4800 Fax +1.713.868.2333 thermal.info@nVent.com



Our powerful portfolio of brands:

CADDY **ERICO HOFFMAN RAYCHEM** SCHROFF **TRACER**